







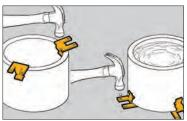


Read safety/installation instruction sheets in packages before use. These products are designed for positioning only. No load rating.



 Allows for rigid attachment of pipe sleeves to wall and floor forms for concrete

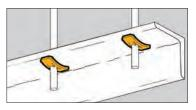
pouring. Accommodates Schedule 40, Schedule 80, or 5/16" and smaller wall thickness.



Pipe Sleeve Fasteners



UPC/Part Number	Catalog Number	Sleeve Diameter	Wall Thickness	Box Qty.
78101118285	BD40	All Dia.	5⁄16 " & Under	100
78101118285	BD40	2" to 6"	Schedule 40 Pipe	100



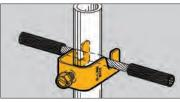
- Push Nuts designed for use with plain rod.
- "U" Nuts provide ¼"-20 thread impression for unthreaded hole.
- No installation tools required.

Accessory Nuts



BN1 "U" Nuts With Thread Impression

UPC/Part Number	Catalog Number	Rod/Wire Size	Static Load Capacity	Box Qty.
78101119120	BN-4	¼" Plain Rod	100 lbs. thru ¾" hole	100
78101119125	BN-6	%" Plain Rod	200 lbs. thru ½" hole	100
78101119110	BN1	¼" Threaded Rod	50 lbs. on %32" hole	100



Reference Wire Fasteners



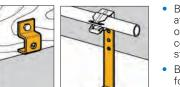
- Attaches signal reference grid wire to computer floor posts.
- Fits #8 thru #4 stranded wire. (.146" O.D. thru .232" O.D.).
- Fits ³/₄" to 1" round or square posts.

UPC/Part	Catalog	Description	Box
Number	Number		Qty.
78101101659	BM5	Single Reference Grid Wire Fastener	100



c(UL)us

BD2



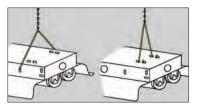
- Brackets are easily attached with screws or drive pins to wood, concrete or steel structures.
- Brackets are adaptable for use with a wide variety of fasteners, wires, "S" hooks and hangers.



UPC/Part Number	Catalog Number	Description	Box Qty.
78101101686	BD2	Flat Bracket	100
78101118280	BD4	Offset Bracket	100
78101101449	BA28B	Angle Bracket	50

Read safety/installation instruction sheets in packages before use.

BD4



- For hanging industrial class fluorescent lighting fixtures.
- Use with Jack Chain and "S" Hooks.
- Static Load Capacity: 29 Lbs.
- Finish: Zinc Plated.

Light Fixture Hangers






BH15

BH16

UPC/Part Number	Catalog Number	Description	Box Qty.
78101101236	BH15	Side Mount Fluorescent Light Fixture Hanger	100
78101101237	BH16	Top Mount Fluorescent Light Fixture Hanger	100



- · For support of light fixtures and signs.
- Static Load Capacity: 29 Lbs.
- Finish: Zinc Plated.

Jack Chain & "S" Hooks





	Brio To			
UPC/Part Number	Catalog Number	Description	Box Qty.	
78101118850	BH9	#12 Single Jack Chain	100 ft.	
78101102901	BH9-10	#10 Single Jack Chain	100 ft.	
78101118855	BH10	#11 "S" Hook	50	

BH9



KwikWire Clamps

 KwikWire[™] system replaces jack chain or ATR to support lighting, ductwork, cable tray, etc.

- Can be quickly installed around beams - No drilling required.
- Ideal for sloped ceilings

 can hang objects at up to 60° angles.
- Simple height adjustments are made by releasing locking tab, no tools required.
- Spools of wire can be cut to length in field, helping reduce waste and up front planning.

c (U) us

782051/0719 BKC100 ¹ /1 ⁶ & ³ /2 ⁶ 1(UPC/Part Number	Catalog Number	For Use With Wire Rope Diameters	Box Qty.
	78205140719	BKC100	¹ /16" & ³ /32"	100
78205140723 BKC200 1/8" & 3/16"	78205140723	BKC200	¹ /8" & ³ /16"	50

KwikWire Clamp Working Loads*

Clamp Part No.	Wire Rope Dia.	Lbs. Safety Factor 5
BKC100	1/16" 3⁄32"	0-75 25-150
BKC200	³ /32" 1/8" ³ /16"	25-150 25-250 50-640

Working loads shown are for
hanging vertically. For suspend-
ing at 15°, 30°, 45° or 60° angles
from vertical use the following
percentage of the working loads
from the chart: $15^\circ = 96\%$,
$30^\circ = 86\%, \ 45^\circ = 70\%,$
$60^{\circ} = 50\%$



- 1. Pass the wire through the KwikWire Clamp
- 2. Loop wire through/around support
- 3. Pass wire back through KwikWire Clamp
- 4. Push wire through clamp leaving 2" to 3" tail, then apply tension on wire
- To adjust, remove tension and pull wire slightly to disengage teeth, slide adjustment pin in direction shown by arrow to release wire.







7 x 19

KwikWire Wire Rope

UPC/Part Number	Catalog Number	Wire Diameter	Working Load - Lbs.	Spool Qty.
78205140725	BKW063 (1)	1⁄16"	96	500 ft.
78205140727	BKW094 (1)	³ / ₃₂ "	184	500 ft.
78205140733	BKW125 (1)	1/8"	340	500 ft.
78205140734	BKW188 (2)	³ ⁄16"	840	250 ft.

Wire rope construction Type 7 x 7
 Wire rope construction Type 7 x 19
 Uncoated Galvanized Wire



- KwikPak[™] includes a supply of kwik-clamps and a spool of wire rope.
- KwikPak are shipped in a specially designed dispenser box to ease field cutting of wire.

KwikPak Kit

-m-

UPC/Part Number	Catalog Number	Kit Includes	Box Qty.
78205140749	BKP10063	BKC100 (100 pcs.) ¼ ₁₆ "Ø Wire Rope (500 ft.)	1
78205140751	BKP10094	BKC100 (100 pcs.) ¾2"Ø Wire Rope (500 ft.)	1
78205140761	BKP20125	BKC200 (50 pcs.) ¼"Ø Wire Rope (500 ft.)	1
78205140763	BKP20188	BKC200 (50 pcs.) ೫₅"Ø Wire Rope (250 ft.)	1






KwikWire Hanger

- KwikWire[™] the versatility of a bolt with an adjustable wire rope solution.
- Can be quickly installed in existing anchors or metal brackets with a nut.
- Ideal for supporting light fixtures, wire basket cable tray, HVAC ducts, and sign/ banner supports.
- See page 184 for wire rope spools.

UPC/Part Number	Catalog Number	Thread Size	Wire Rope Diameter	Load SF5	Box Qty.
78205158764	BKF100-4	1⁄4"-20	¹ / ₁₆ " ³ / ₃₂ "	45 lbs. 90 lbs.	100
78205158765	BKF100-6	³ ⁄8"-16	¹ / ₁₆ " ³ / ₃₂ "	45 lbs. 90 lbs.	100



- 1. Screw KwikWire Hanger into installed hanger support
- 2. Push wire up through the bottom of KwikWire Hanger
- 3. Continue pushing through until $\frac{1}{4}^{\rm m}$ minimum is extending out the side of the KwikWire Hanger
- 4. To adjust up pull or push more wire through KwikWire Hanger
- 5. To adjust down push up on bottom of KwikWire Hanger and allow wire to feed down
- 6. When hanging the wire is complete, cut off any excess cable wire if desired

185

KwikWire Accessories

--

BKL Series

BKH Series

BKYH Series

BKT Series

BKYT Series

20

-

Loop Termination

- Available as a wire rope with loop termination only or as a ready-to-use kit with a BKC100 clamp.
- Available in lengths of 40", 80", 120", 180", 240", and 360".

Single & "Y" Style Hook Termination

- Hook designed to accept up to %" diameter wire.
- Available as a wire rope with hook termination only or as a ready-to-use kit with a BKC100 clamp.
- Available in lengths of 40", 80", 120", 180", 240", and 360".
- Available in single, double (Y), and triple (3) leg styles

Single & "Y" Style Toggle Termination

- Available as a wire rope with toggle termination only or as a ready-to-use kit with a BKC100 clamp.
- Available in lengths of 40", 80", 120", 180", 240", and 360".
- Available in single, double (Y), and triple (3) leg styles
- All triple (3) leg styles are non-stock, consult us for lead times

Bolt Loop Termination

- Ideal for use with ARS, ARC, ADI, ACPW, or ACPD anchors.
- Available as a wire rope with bolt termination only or as a ready-to-use kit with a BKC100 clamp.
- Available in lengths of 40", 80", 120", 180", 240", and 360".
- Available in single, double (Y), and triple (3) styles
- All double (Y) and triple (3) styles are non-stock, consult Eaton's B-Line series representative for lead times



Angle Bracket Termination

- Available as a wire rope with angle bracket termination only or as a ready-to-use kit with a BKC100 clamp.
- Available in lengths of 40", 80", 120", 180", 240", and 360".

For additional options, refer to KwikWire Brochure

Read safety/installation instruction sheets in packages before use.

BKB Series







ВКСР

B601-62

вксс

KwikWire Accessories

UPC/Part Number	Catalog Number	Description	Box Qty.
78205140766	ВКСР	Air Duct Corner Protector	100
78101156059	B601-62	Air Duct Support	50
78205140297	BKCC *	Wire Rope Cutter	1

ADANGER Never use cutters on energized circuits, wire, or cable. Doing so could result in death, personal injury or property damage.

Note: Additional accessories include BE Series (pg. 95),

BF Series (pgs. 122, 124, 128 & 132), and BPNA Series (pg. 137)

* Not for use of cutting $\frac{3}{16}$ " diameter cable.

KwikWire System Recommendations:

- Do not exceed the safe working load of the products shown in their charts
- All characteristics of KwikWire[™] must be used with wire supplied by Eaton's B-Line Division
- Do not use for overhead lifting or hoisting
- Do not use if cable or components are visibly distorted or worn, remove damaged cable end prior to inserting in KwikWire[™] Clamp
- Do not paint cable near working area of KwikWire Clamp connector
- Do not apply lubricant
- · Keep product clean and free of dirt
- Do not use on coated wire rope
- Do not use in chlorinated or caustic atmospheres
- For use in dry locations
- Cooper's BKCC tool is recommended for cutting wire rope to prevent fraying
- For use on vertical applications only

Application Photos







Read safety/installation instruction sheets in packages before use.

Eaton's B-Line series fasteners Eaton.com/b-lineseries 187



UPC/Part	Catalog	Description	Box
Number	Number		Qty.
78101101687	SHHMS ¼ x ½	¼"-20 x ½" Slotted Hex Head Machine Screw	100



UPC/Part	Catalog	Description	Box
Number	Number		Qty.
78101142103	MSQN¼	¼"-20 Machine Square Nut	100



UPC/Part	Catalog	Description	Box
Number	Number		Qty.
78101110675	BWHS-9	Sheet Metal Screw #8 x %6"	1000

Note: BWHS-9 can be used with all fasteners requiring attachments with sheet metal screws.



UPC/Part	Catalog	Description	Box
Number	Number		Qty.
78101104925	BWHS-9D	#8 x ½" Self-Drilling Sheet Metal Sc	1000 rew

Note: BWHS-9D can be used with all fasteners requiring attachment with sheet metal screws except BB2-16, BB2-16D, BB2-24 & BB2-24D.